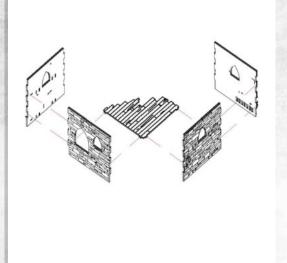
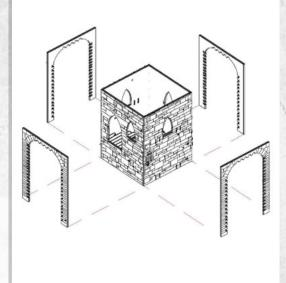
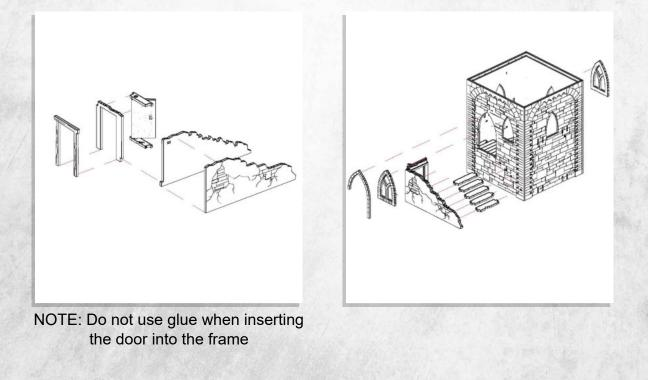


Parts may need careful removal from the MDF boards with a scalpel, and light sanding of any rough edges. We recommend testing assembling sections before permanently gluing together.





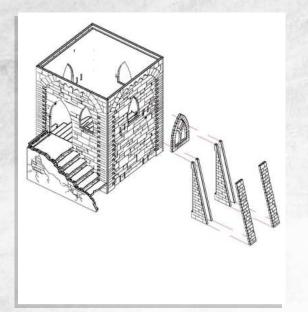
NOTE: Align to bottom edges









Parts may need careful removal from the MDF boards with a scalpel, and light sanding of any rough edges. We recommend testing assembling sections before permanently gluing together.

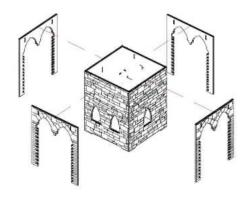


NOTE: Repeat this step on the other side



NOTE: Glue the door hinges into the wall notches but do not use glue on the door



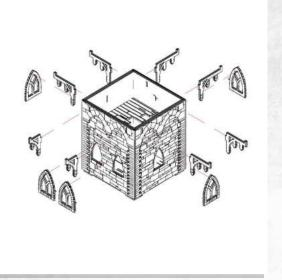


NOTE: Align to top edges

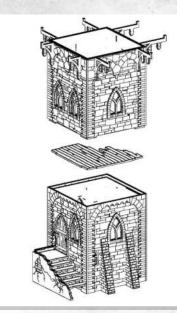




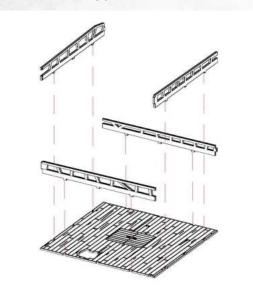
Parts may need careful removal from the MDF boards with a scalpel, and light sanding of any rough edges. We recommend testing assembling sections before permanently gluing together.

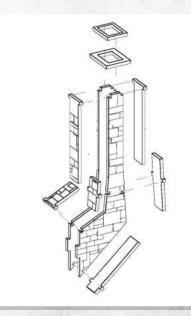


NOTE: Glue the shortest brackets to the double-windowed wall and the longest brackets to the opposite back wall



NOTE: Do not use glue when stacking these pieces

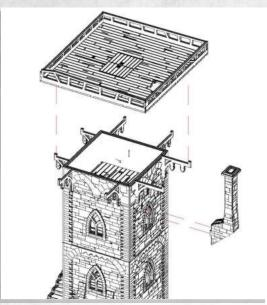




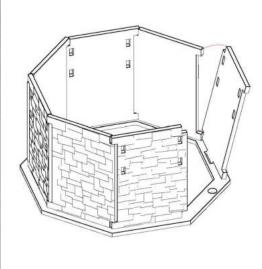
WARCRADLE STUDIOS IS A TRADING NAME OF WAYLAND GAMES LIMITED. ILLUSTRATIONS AND DESIGNS ARE COPYRIGHT © 2019 WAYLAND GAMES LIMITED. ASSEMBLED IN THE UK

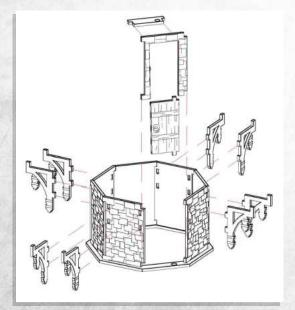


Parts may need careful removal from the MDF boards with a scalpel, and light sanding of any rough edges. We recommend testing assembling sections before permanently gluing together.

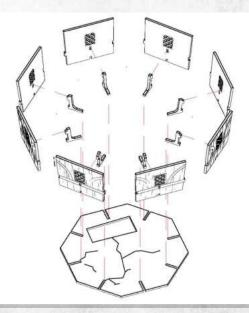


NOTE: Glue the chimney first. Do not use glue when fitting the top floor in place



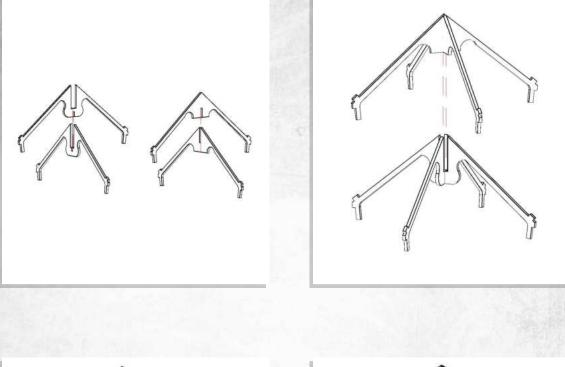


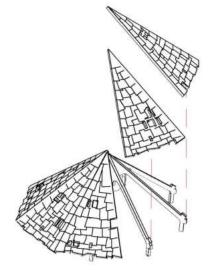
NOTE: Do not use glue when inserting the door into the frame



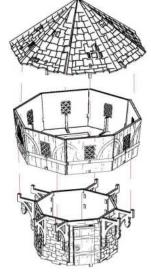


Parts may need careful removal from the MDF boards with a scalpel, and light sanding of any rough edges. We recommend testing assembling sections before permanently gluing together.





NOTE: Repeat for all eight roof peices

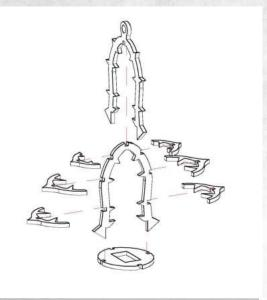


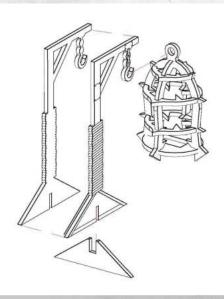
NOTE: Do not use glue when stacking these pieces



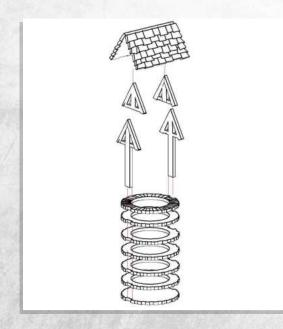


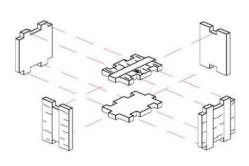
Parts may need careful removal from the MDF boards with a scalpel, and light sanding of any rough edges. We recommend testing assembling sections before permanently gluing together.





NOTE: Do not use glue when hooking the gibbet onto the hook





NOTE: Repeat this assembly for all crates

