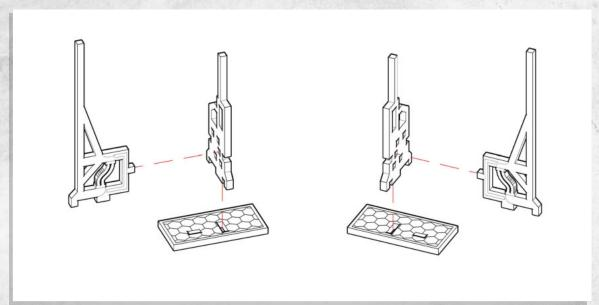
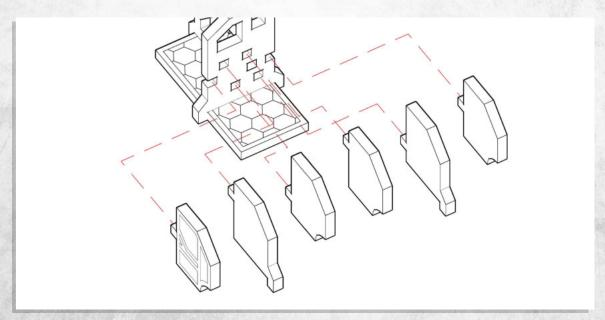


Tech City - Objective Markers - Assembly Guide

Parts may need careful removal from the MDF boards with a scalpel, and light sanding of any rough edges. We recommend testing assembling sections before permanently gluing together.



NOTE: Repeat this step until there are three Base A components and three Base B components.

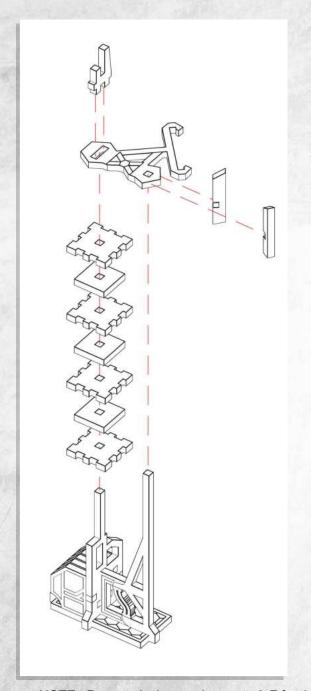


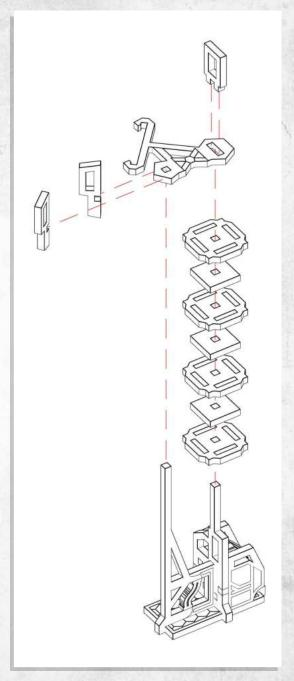
NOTE: Repeat six times using Generator parts A-F.



Tech City - Objective Markers - Assembly Guide

Parts may need careful removal from the MDF boards with a scalpel, and light sanding of any rough edges. We recommend testing assembling sections before permanently gluing together.



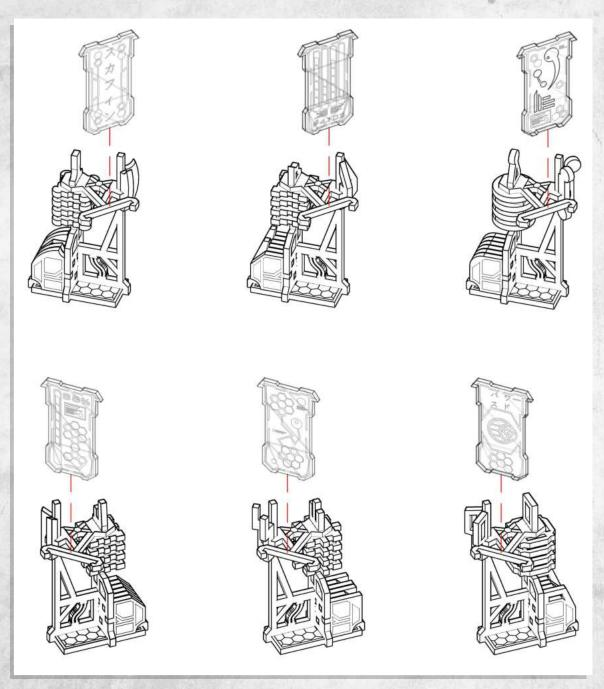


NOTE: Repeat six times using parts A-F for the Heatshield, Antenna and Transmitter in any combination.



Tech City - Objective Markers - Assembly Guide

Parts may need careful removal from the MDF boards with a scalpel, and light sanding of any rough edges. We recommend testing assembling sections before permanently gluing together.



NOTE: **Do NOT use glue for this step**. Once assembled the objective markers can be placed upon the acrylic objective tokens if desired.