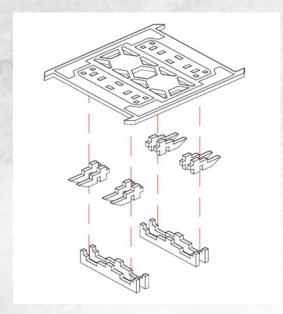
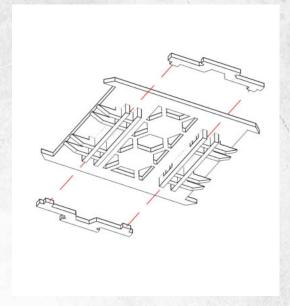


Tech City - Walkway Set - Assembly Guide

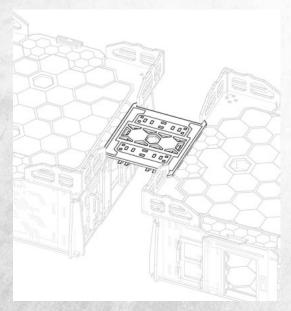
Parts may need careful removal from the MDF boards with a scalpel, and light sanding of any rough edges. We recommend testing assembling sections before permanently gluing together.



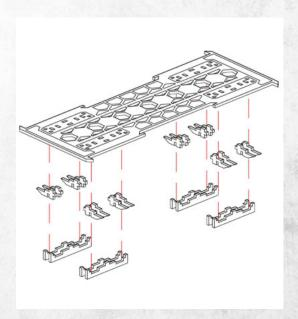
NOTE: Repeat for all small Walkways.



NOTE: Repeat for all small Walkways.



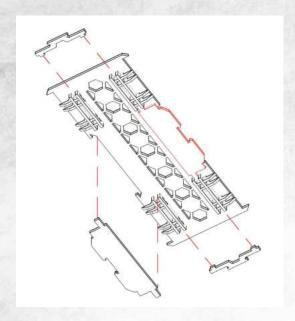
NOTE: Walkway can be placed onto Tech City Buildings without gluing.

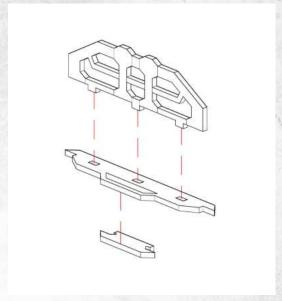




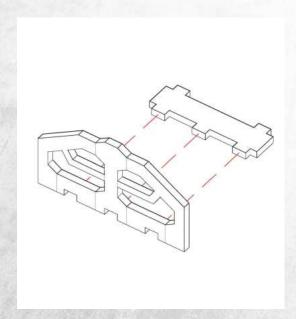
Tech City - Walkway Set - Assembly Guide

Parts may need careful removal from the MDF boards with a scalpel, and light sanding of any rough edges. We recommend testing assembling sections before permanently gluing together.

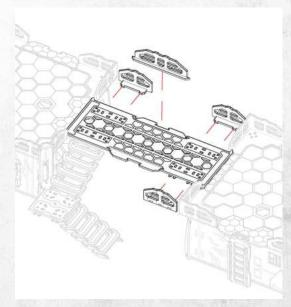




NOTE: Repeat for all barriers.



NOTE: Repeat for all barriers.



NOTE: Walkway can be placed onto Tech City Buildings and customised with barriers (DO NOT GLUE).