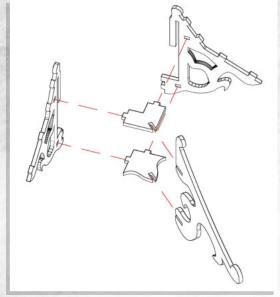
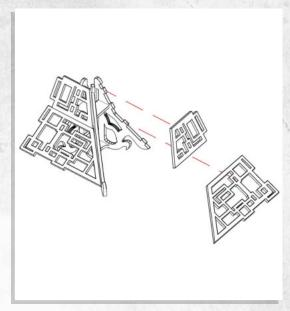


New Kyoto - Roof Corner Set - Assembly Guide

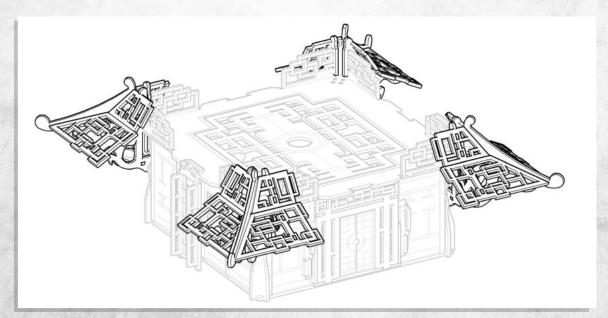
Parts may need careful removal from the MDF boards with a scalpel, and light sanding of any rough edges. We recommend testing assembling sections before permanently gluing together.



NOTE: Repeat for all for corner pieces.



NOTE: Repeat for all for corner pieces.



NOTE: The corner pieces can be hooked over New Kyoto building sets.