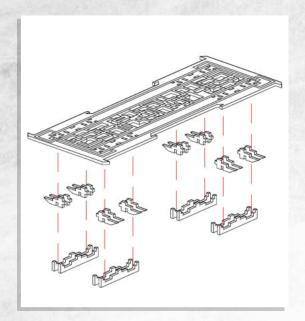
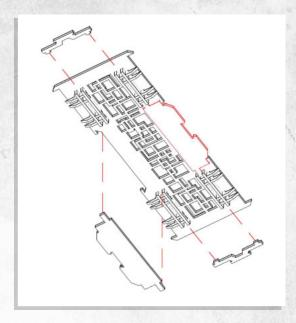
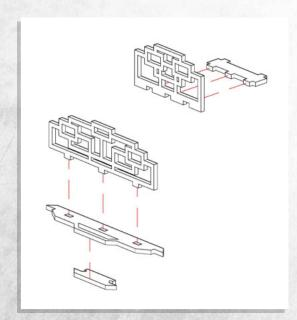


## Tech City - Hallway Set - Assembly Guide

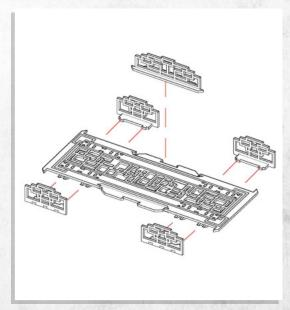
Parts may need careful removal from the MDF boards with a scalpel, and light sanding of any rough edges. We recommend testing assembling sections before permanently gluing together.







NOTE: Repeat for all barriers.

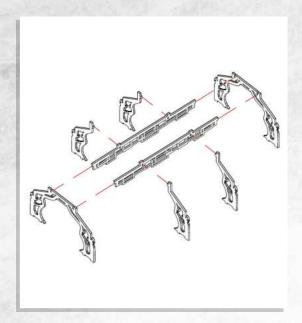


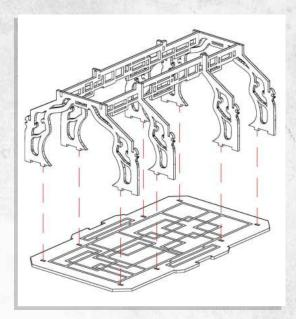
NOTE: Barriers can be placed onto walkway (DO NOT GLUE).

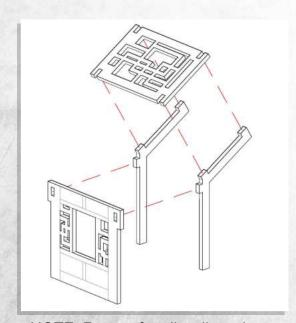


## Tech City - Hallway Set - Assembly Guide

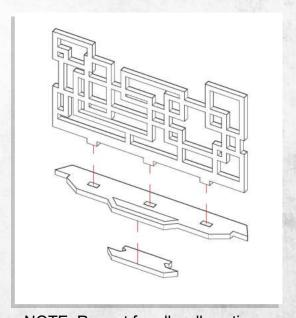
Parts may need careful removal from the MDF boards with a scalpel, and light sanding of any rough edges. We recommend testing assembling sections before permanently gluing together.







NOTE: Repeat for all wall sections.

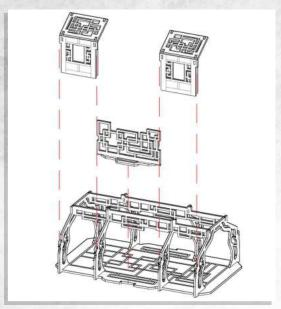


NOTE: Repeat for all wall sections.

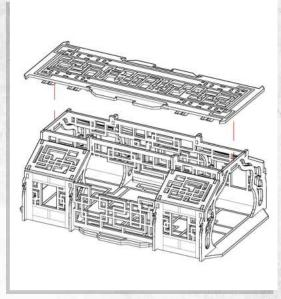


## Tech City - Hallway Set - Assembly Guide

Parts may need careful removal from the MDF boards with a scalpel, and light sanding of any rough edges. We recommend testing assembling sections before permanently gluing together.



NOTE: Customise the Hallway with wall sections (DO NOT GLUE).



NOTE: Walkway can be placed on top of the Hallway (DO NOT GLUE).

