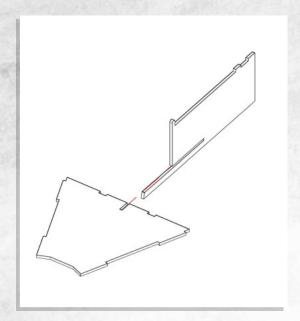
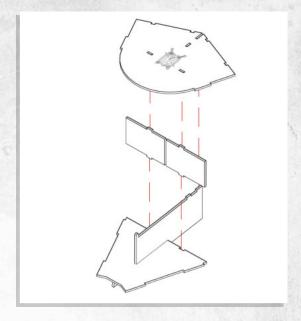
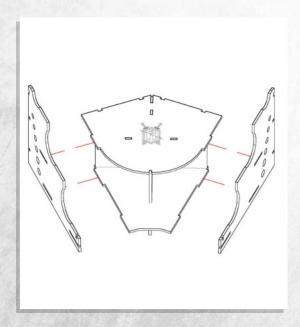


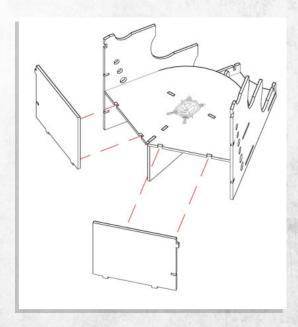
Water Pot Rack - Assembly Guide

Parts may need careful removal from the MDF boards with a scalpel, and light sanding of any rough edges. We recommend testing assembling sections before permanently gluing together.









NOTE: Left over clips can be used to combine multiple paint rack products.