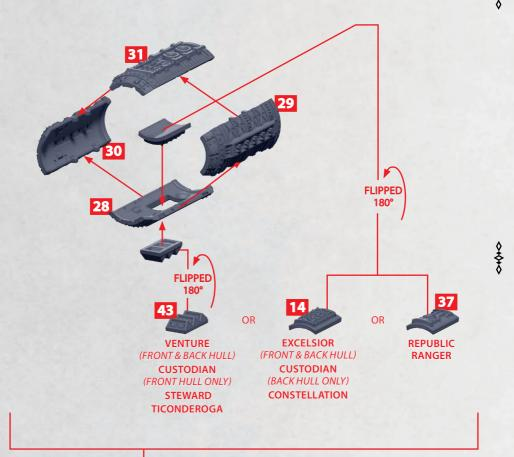




HULL ASSEMBLY FOR EXCELSIOR, VENTURE, CUSTODIAN STEWARD, CONSTELLATION, REPUBLIC, TICONDEROGA, RANGER

PARTS CAN BE FOUND ON THE **UNION AERIAL SQUADRONS** SPRUES





X2 REQUIRED FOR EXCELSIOR, VENTURE AND CUSTODIAN

!! IMPORTANT !!

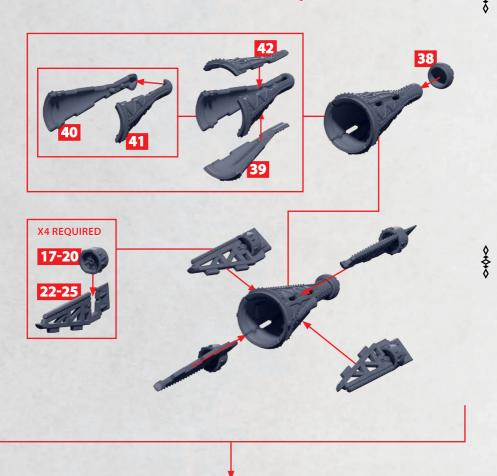
ENSURE YOU HAVE THE RIGHT UNDERSIDE PANEL FOR YOUR CHOSEN BUILD – PART 14, 37 OR 43 (SEE ABOVE FOR DETAILS)

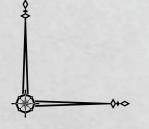




TAIL ASSEMBLY FOR EXCELSIOR, VENTURE, CUSTODIAN STEWARD, CONSTELLATION, REPUBLIC, TICONDEROGA, RANGER

PARTS CAN BE FOUND ON THE UNION AERIAL SQUADRONS SPRUES













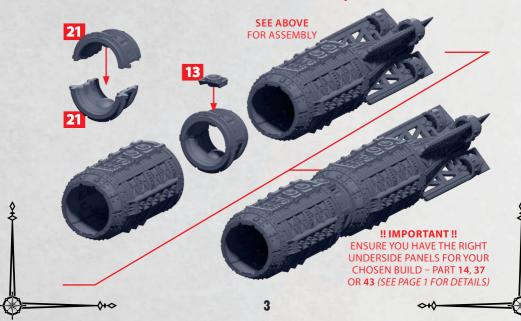
HULL TO TAIL ASSEMBLY FOR STEWARD, CONSTELLATION, REPUBLIC, TICONDEROGA, RANGER

PARTS CAN BE FOUND ON THE **UNION AERIAL SQUADRONS** SPRUES

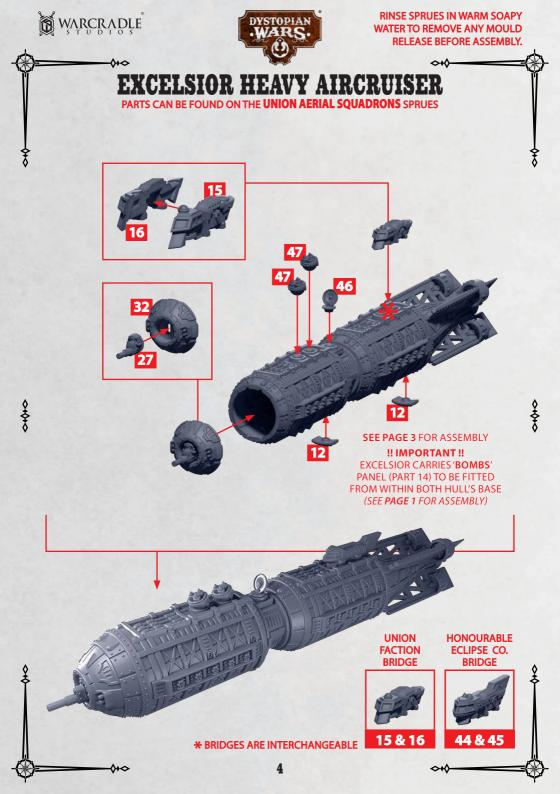


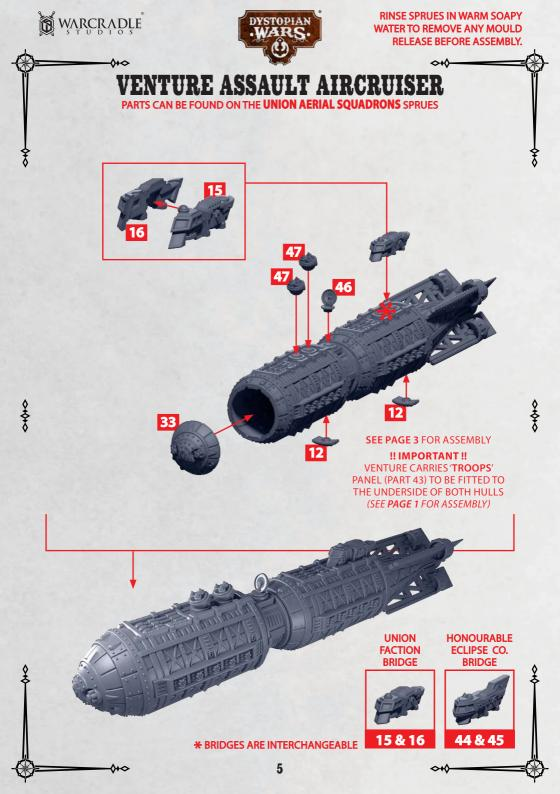
EXCELSIOR, VENTURE, CUSTODIAN HULLS TO TAIL

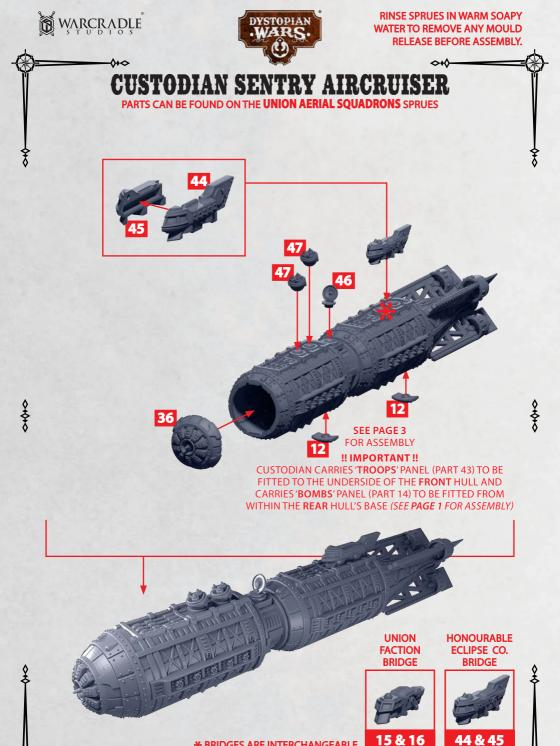
PARTS CAN BE FOUND ON THE **UNION AERIAL SQUADRONS** SPRUES



\$

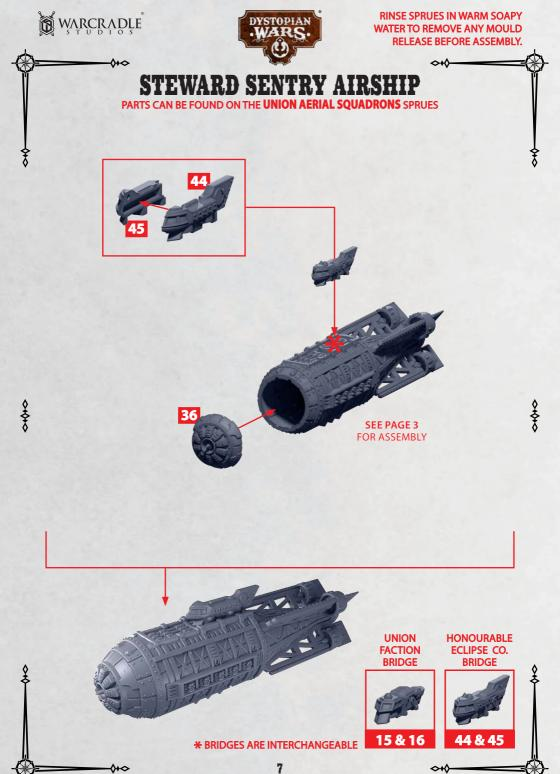






* BRIDGES ARE INTERCHANGEABLE

6






↔



RINSE SPRUES IN WARM SOAPY WATER TO REMOVE ANY MOULD **RELEASE BEFORE ASSEMBLY.**

CONSTELLATION ATTACK AIRSH

PARTS CAN BE FOUND ON THE **UNION AERIAL SQUADRONS** SPRUES





* BRIDGES ARE INTERCHANGEABLE

UNION FACTION BRIDGE



15 & 16

HONOURABLE ECLIPSE CO. **BRIDGE**

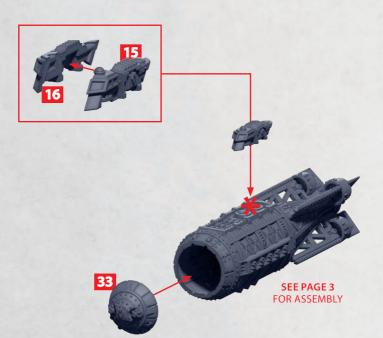








PARTS CAN BE FOUND ON THE **UNION AERIAL SQUADRONS** SPRUES





UNION FACTION BRIDGE



15 & 16

HONOURABLE ECLIPSE CO. BRIDGE

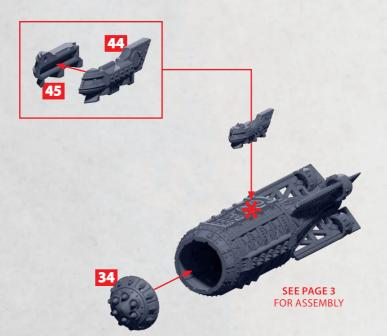






TICONDEROGA ASSAULT AIR

PARTS CAN BE FOUND ON THE UNION AERIAL SQUADRONS SPRUES





* BRIDGES ARE INTERCHANGEABLE

UNION FACTION BRIDGE




15 & 16

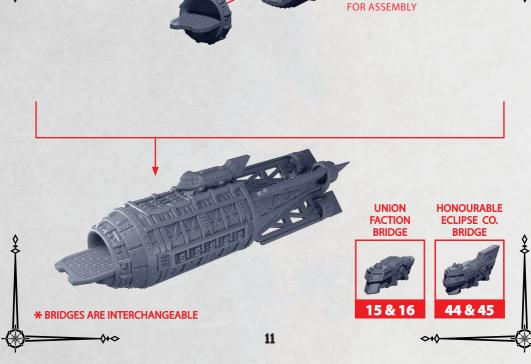
HONOURABLE ECLIPSE CO. **BRIDGE**



10











BOGOTA CARRYALL

PARTS CAN BE FOUND ON THE UNION AERIAL SQUADRONS SPRUES



♦

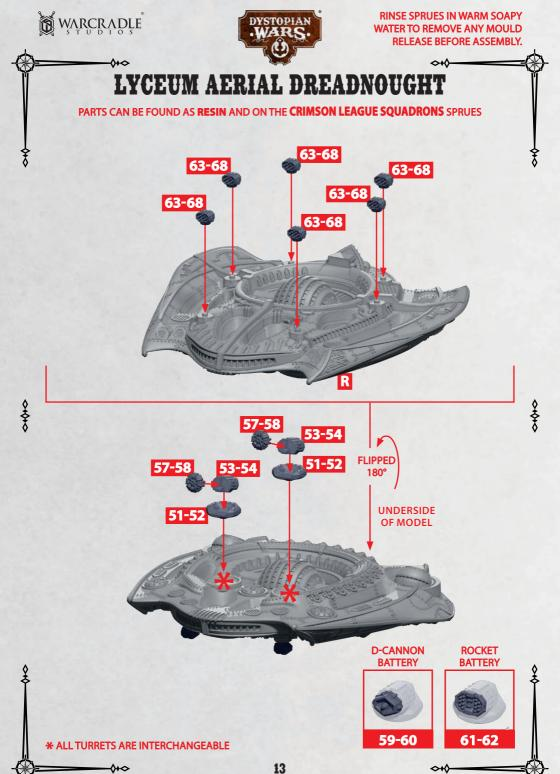


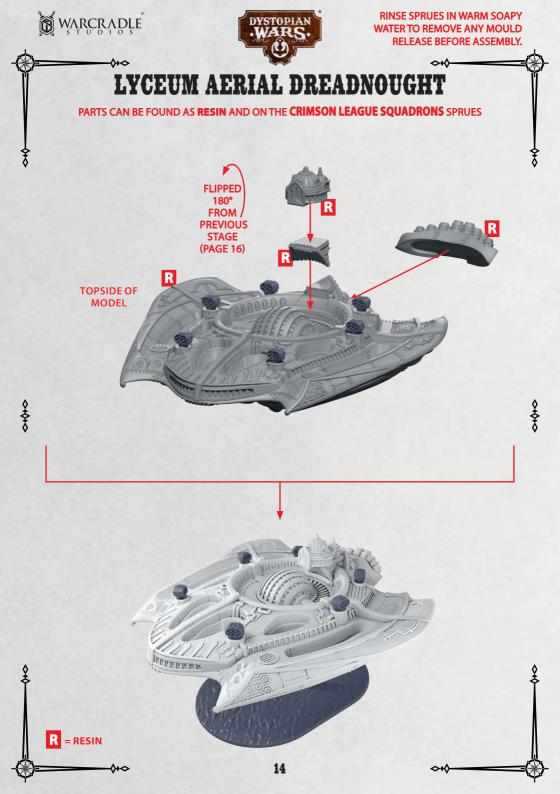
* CARGO PARTS ARE INTERCHANGEABLE















OLYMPIA CONVEYOR LOWER BOW, HULL & STERN

PARTS CAN BE FOUND ON THE TITAN CLASS HEAVY CONVEYOR SPRUES

II IMPORTANT II
PICK REQUIRED
BUILD (TITAN OR
OLYMPIA CLASS)
ON PAGES 22-27,
BEFORE ANY
ASSEMBLY

COMPLETED
SINGLE BODY
VESSEL HULL CONSIDER THE
POSITION OF
FLIGHT STAND
BEFORE ANY
ASSEMBLY

NOTE: ON DOUBLE BODY VESSELS, ONE SECTION WILL NOT REQUIRE (RED)
PART 2-4 AT THE FRONT OR BACK, DEPENDING WHERE YOU PLACE THE SECTION



PARTS 40 WILL ONLY REQUIRE PART 42-43 IN
ONE SECTION WHEN ASSEMBLING THE DOUBLE
BODY VESSEL (NOT REQUIRED ON SINGLE HULL
VERSION) – CONSIDER THE POSITION OF
FLIGHT STAND BEFORE ANY ASSEMBLY

* HOLE FOR FLIGHT STAND 42-43

THE EXTRA SECTION FOR THE DOUBLE BODY VESSEL CAN BE ROTATED TO FIT EITHER THE FRONT OR BACK OF THE SINGLE SECTION (FAR LEFT) – CONSIDER THE POSTION OF FLIGHT STAND BEFORE ANY ASSEMBLY



*








TITAN & OLYMPIA CONVEYOR UPPER BOW & STERN

PARTS CAN BE FOUND ON THE TITAN CLASS HEAVY CONVEYOR SPRUES



X





TITAN AND OLYMPIA CONVEYOR CARGO

PARTS CAN BE FOUND ON THE TITAN CLASS HEAVY CONVEYOR SPRUES

SINGLE BODY VESSEL (OR FRONT OF DOUBLE BODY **VESSEL)**

NOTE: THE SINGLE BODY VESSEL ONLY REQUIRES PART 7 (INDICATED RED) -IF PART OF THE DOUBLE BODY VESSEL THEN PART 7 IS OMITTED HERE

DOUBLE BODY VESSEL ONLY (REAR SECTION)

NOTE: WHEN CONSTRUCTING A DOUBLE BODY VESSEL THEN PART 7 (INDICATED RED) MOVES TO THE REAR OF THIS SECTION - SEE NOTE LEFT



















*REPEAT ATTACHMENT OF PARTS 49-52 ON OPPOSITE SIDE OF MODEL


♦








PARTS CAN BE FOUND ON THE TITAN CLASS HEAVY CONVEYOR SPRUES



BOTH EXAMPLES BELOW SHOWN WITH PASSENGER CARGO SECTIONS



\$







PARTS CAN BE FOUND ON THE TITAN CLASS HEAVY CONVEYOR SPRUES

RECOMMENDED
POSITION OF FLIGHT
STAND FOR SINGLE
HULL VESSEL IS
THE FRONT OF THE
SECTION TOWARD
THE BOW

RECOMMENDED
POSTION OF FLIGHT
STAND FOR DOUBLE
HULL VESSEL IS THE
REAR OF THE FRONT
HULL SECTION
TOWARD THE CENTRE


CAN BE BUILT AS EITHER **SINGLE**OR **DOUBLE** BODY MODELS

SEE PAGE 15 FOR ASSEMBLY OF EACH SECTION

NOTE: END SECTION IS MISSING OFF ONE END OF THE ADDITIONAL SECTION FOR DOUBLE MODEL (SEE PAGE 18)

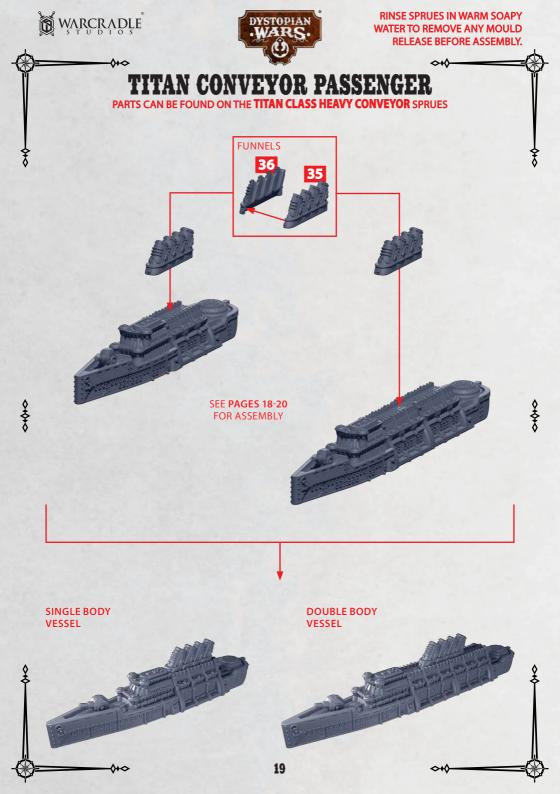
*

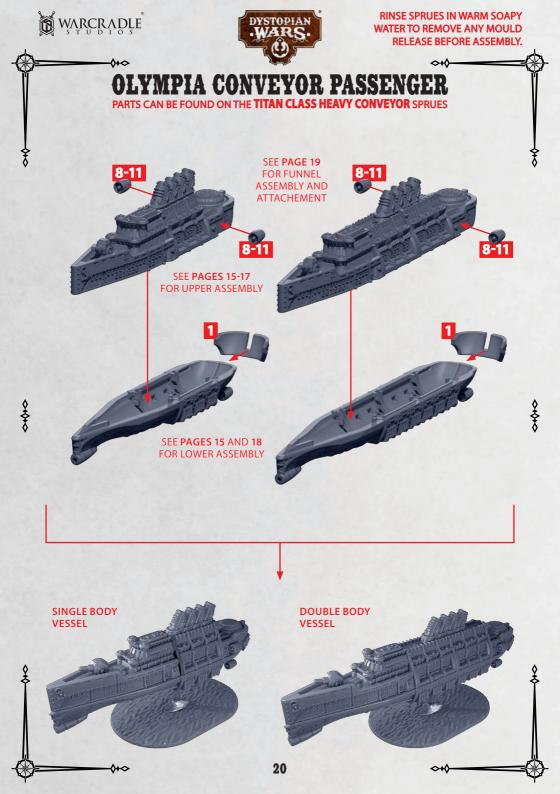
SINGLE BODY VESSEL

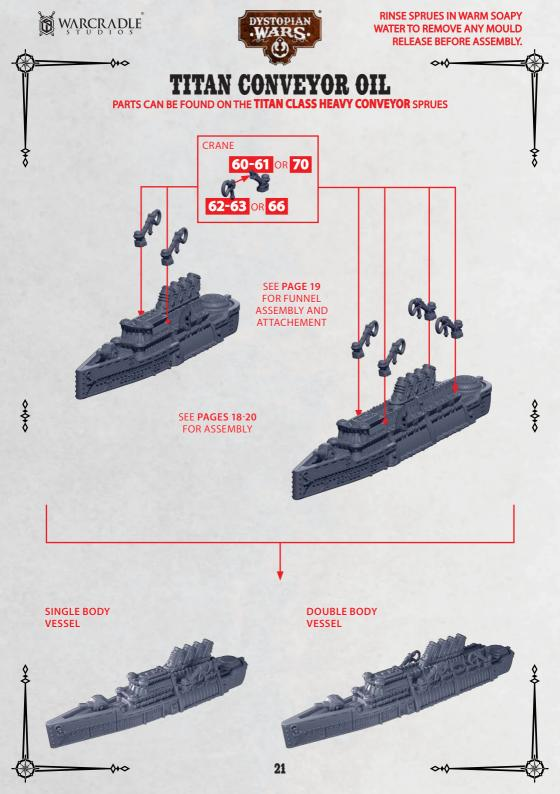


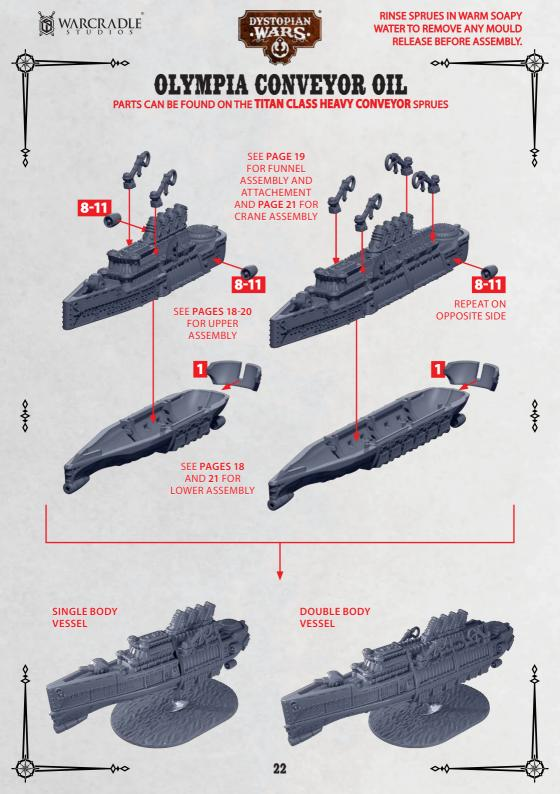
DOUBLE BODY VESSEL

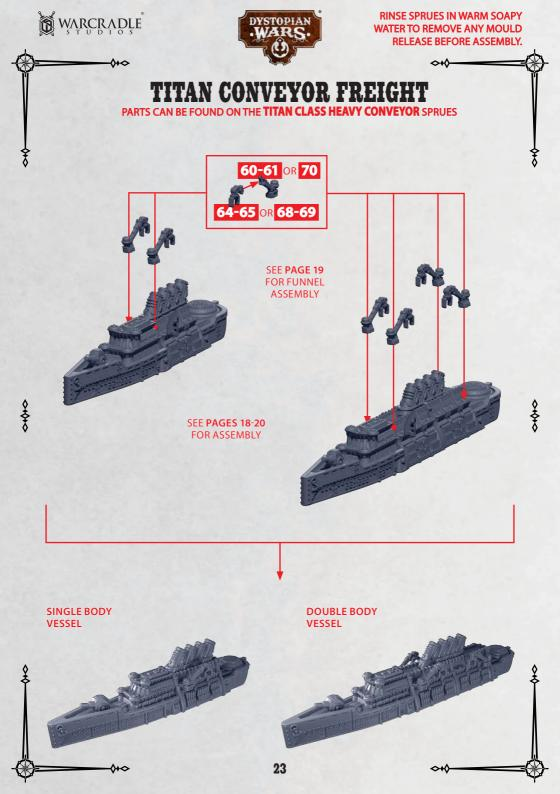
18

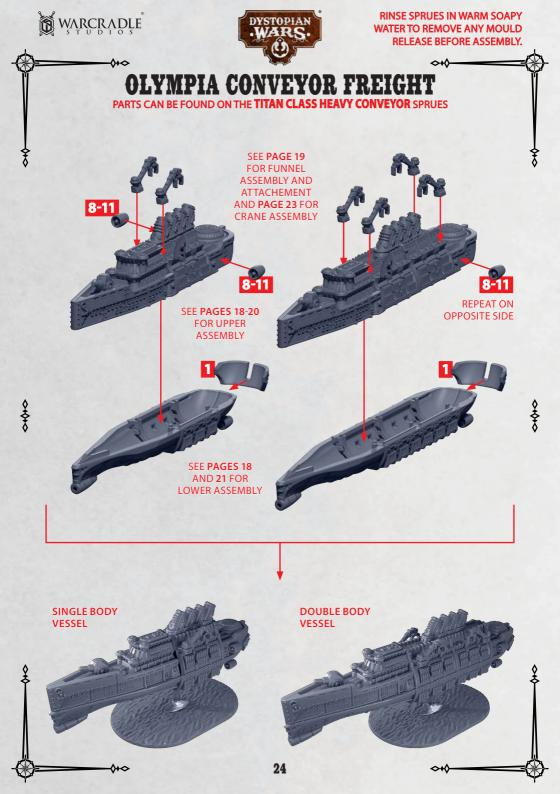








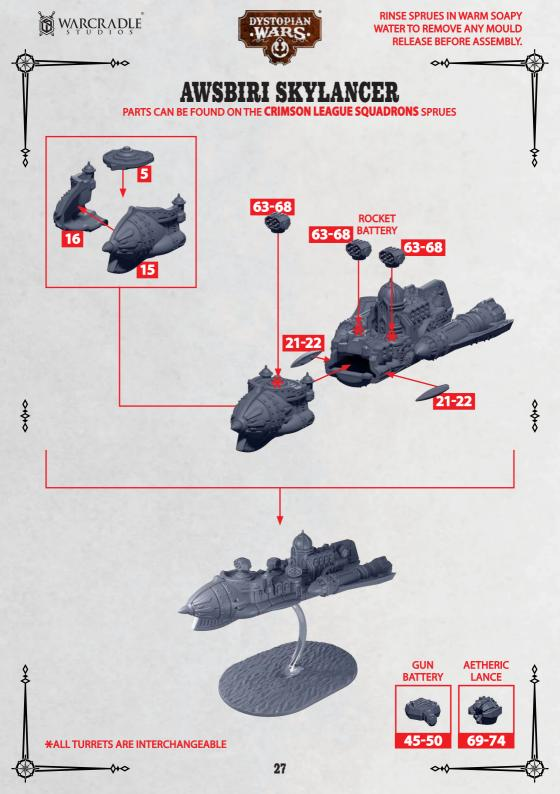


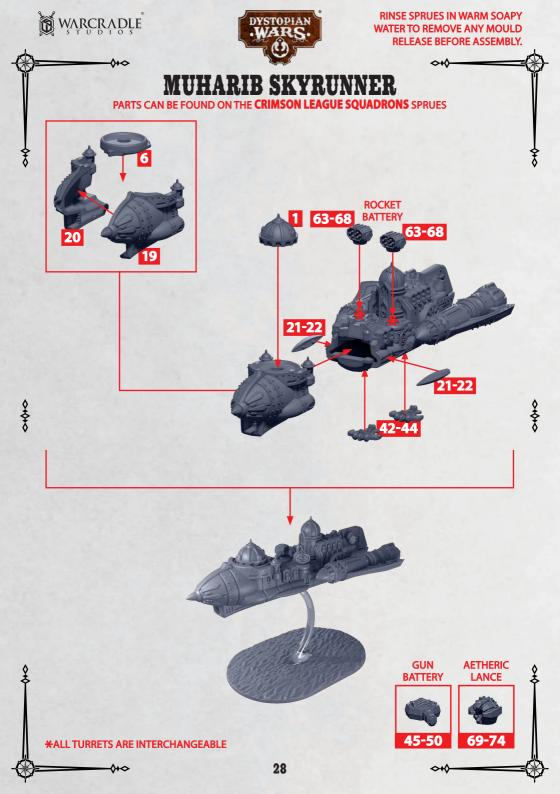











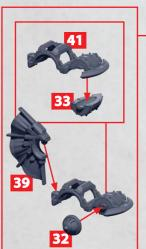













♦





ALSO INCLUDED



FOUND ON THE TITAN CLASS **HEAVY CONVEYOR SPRUES**



