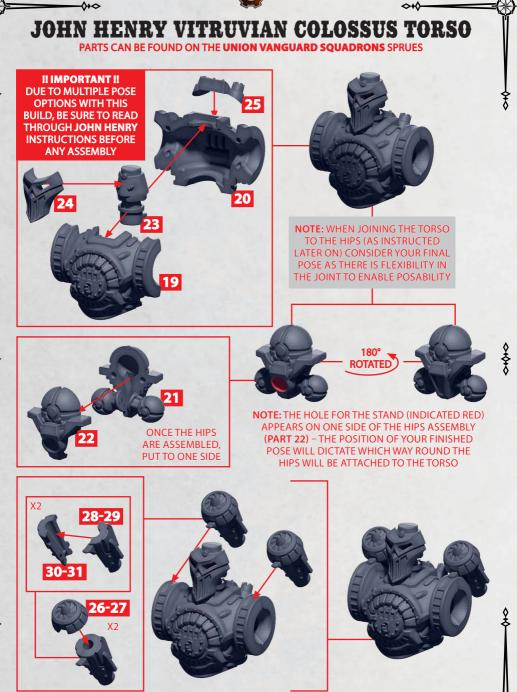




RINSE SPRUES IN WARM SOAPY WATER TO REMOVE ANY MOULD RELEASE BEFORE ASSEMBLY.



1

**\$** 



ŝ



RINSE SPRUES IN WARM SOAPY WATER TO REMOVE ANY MOULD RELEASE BEFORE ASSEMBLY.

# ACCORDANCE OF CONTRACT OF CONT

NOTE: WHEN JOINING THE BICEP'S SHOULDER TO THE TORSO, CONSIDER YOUR FINAL POSE AS THERE IS FLEXIBILITY IN THE JOINT TO ENABLE POSABILITY – ALSO CONSIDER THE ATTACHMENT OF THE SHOULDER PADS (SHOWN RIGHT) WHEN POSTIONING THE SHOULDER JOINT (THESE WILL BE ADDED LATER).

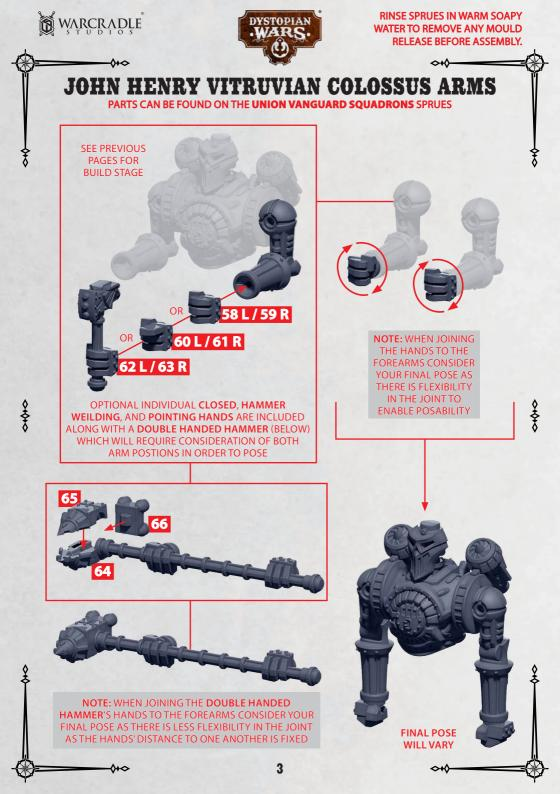



2





POSE AS THERE IS FLEXIBILITY IN THE JOINT TO ENABLE POSABILITY





4

**\$+0** 

WARCRADLE

36-3

**REPEAT SELECTED** 

WEAPON ON OPPOSITE FOREARM

**OPTIONAL** 

**MINI-GUN** 

**OR ROCKET** 

**AUNCHERS** 

56-5

36-37

-0+0-



RINSE SPRUES IN WARM SOAPY WATER TO REMOVE ANY MOULD RELEASE BEFORE ASSEMBLY.





34-35

OPTIONAL SHOULDERS PADS - DEPENDING ON CHOICE, THE REMAINING OPTION BECOMES THE KNEE PAD AS INDICATED - THESE CAN EFFECT THE POSITION OF THE SHOULDER ATTACHMENT (SEE PAGE 7)



NOTE: WHEN JOINING THE TORSO TO THE HIPS CONSIDER YOUR FINAL POSE AS THERE IS FLEXIBILITY IN THE JOINT TO ENABLE POSABILITY

OPTIONAL KNEE PADS - DEPENDING ON CHOICE, THE REMAINING OPTION BECOMES THE SHOULDER PAD AS INDICATED

34-35

FRONT

STAND FIXING

**^+** 

2000

52 L & 53 R

PART 52 (LEFT LEG ATTACHMENT) IS REPEATED OPPOSITE (RIGHT LEG) WITH PART 53

FRONT

FIXING

 $\rightarrow$ 

POSE OPTION FOR JOHN HENRY VITRUVIAN COLOSSUS

FRONT STAND

FIXING

REAR

STAND FIXING

WARCRADLE STUDIOS

-0+0




**RINSE SPRUES IN WARM SOAPY** WATER TO REMOVE ANY MOULD **RELEASE BEFORE ASSEMBLY.** 

0+0

## **FARPOINT SENTRY PLATFORM**

PARTS CAN BE FOUND ON THE UNION VANGUARD SQUADRONS SPRUES

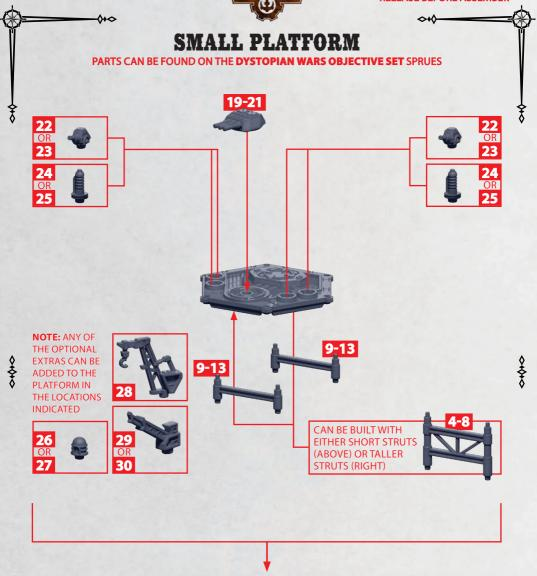








RINSE SPRUES IN WARM SOAPY WATER TO REMOVE ANY MOULD RELEASE BEFORE ASSEMBLY.

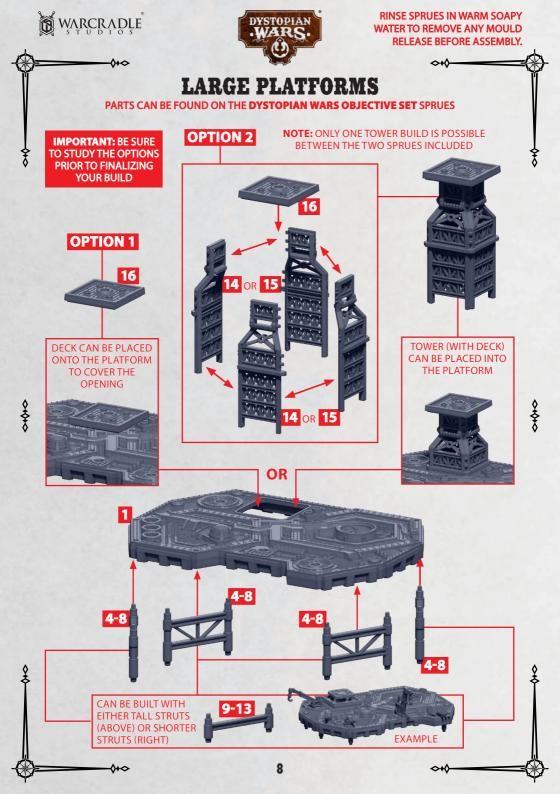




ONE EXAMPLE OF SMALL PLATFORM, FINISHED VERSIONS CAN VARY

7

 $\diamond \bullet \circ$ 



WARCRADLE WARCRADLE

19-2

 $\Delta + c$ 

~~~



RINSE SPRUES IN WARM SOAPY WATER TO REMOVE ANY MOULD RELEASE BEFORE ASSEMBLY.

### LARGE PLATFORM

PARTS CAN BE FOUND ON THE DYSTOPIAN WARS OBJECTIVE SET SPRUES

18

NOTE: ANY OF THE OPTIONAL EXTRAS (FAR RIGHT) CAN BE ADDED (IN ADDITION) OR REPLACE ANY OF THE ELEMENTS SHOWN. WE DO, HOWEVER, RECOMMEND THAT THE HEAVY GUN BATTERIES REMAIN IN THE LOCATIONS INDICATED OR BE PLACED ON SIMILAR LOCATION POINTS ON THE SUPPORTING PLATFORMS









19-21

ONE EXAMPLE OF LARGE PLATFORM, FINISHED VERSIONS CAN VARY

9

WARCRADLE STUDDIS

-0+0-

 $\diamond \bullet \circ$ 




RINSE SPRUES IN WARM SOAPY WATER TO REMOVE ANY MOULD RELEASE BEFORE ASSEMBLY.

~~~~

# **BRIDGE - ALL FRONTLINE CRUISERS**

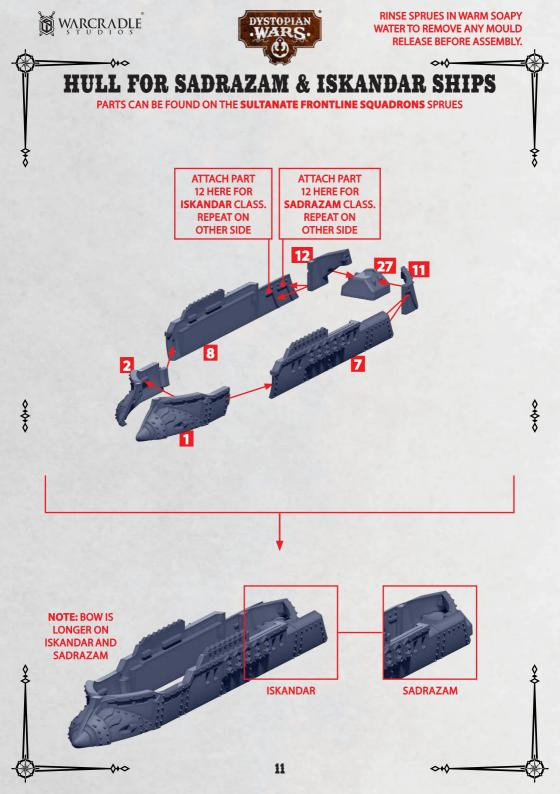
PARTS CAN BE FOUND ON THE SULTANATE FRONTLINE SQUADRONS SPRUES





10







-0+0-

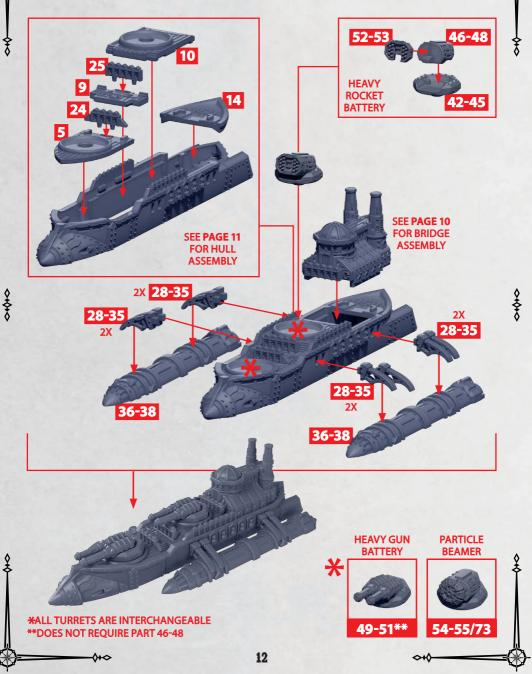


RINSE SPRUES IN WARM SOAPY WATER TO REMOVE ANY MOULD RELEASE BEFORE ASSEMBLY.

0+0

# **ISKANDAR CLASS CRUISER**

PARTS CAN BE FOUND ON THE SULTANATE FRONTLINE SQUADRONS SPRUES





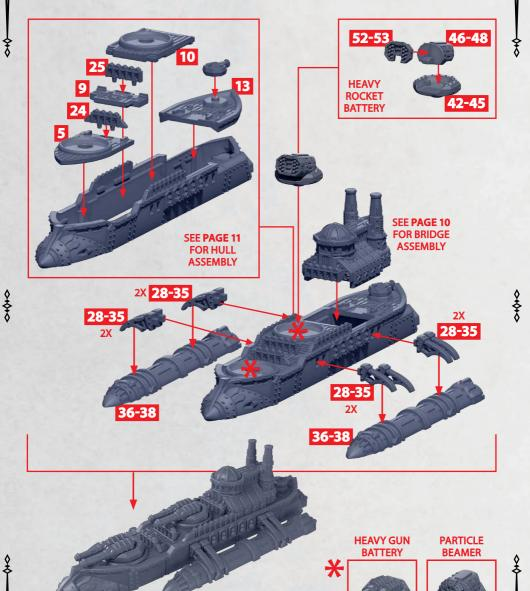
-0+0-



RINSE SPRUES IN WARM SOAPY WATER TO REMOVE ANY MOULD RELEASE BEFORE ASSEMBLY.



PARTS CAN BE FOUND ON THE SULTANATE FRONTLINE SQUADRONS SPRUES



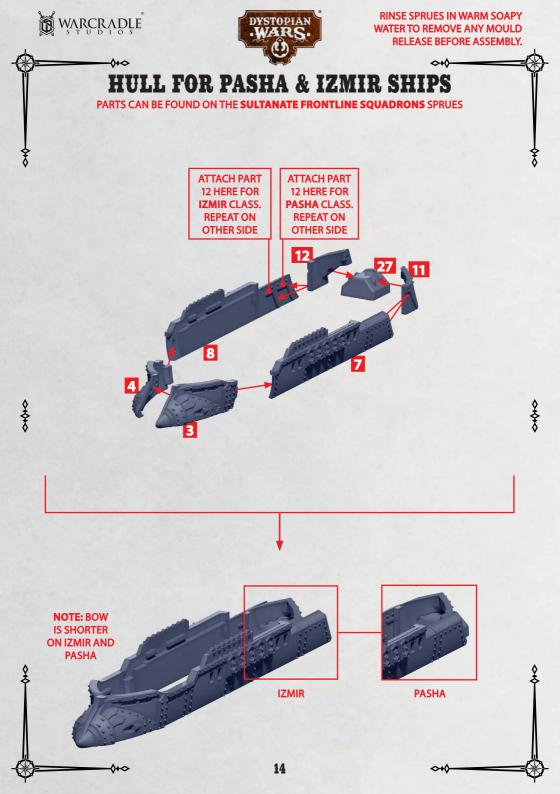
13

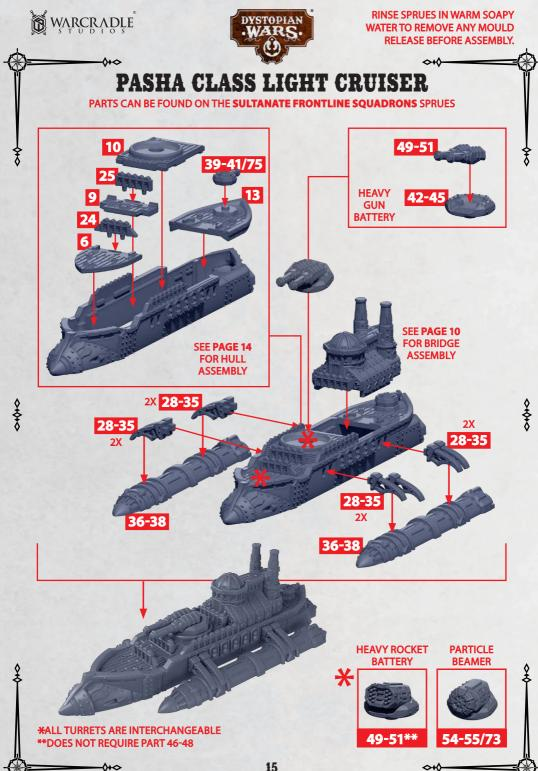
49-51\*\*

4-55/73

\*ALL TURRETS ARE INTERCHANGEABLE \*\*DOES NOT REQUIRE PART 46-48

**\$** 





WARCRADLE S T U D T O S

-0+0



RINSE SPRUES IN WARM SOAPY WATER TO REMOVE ANY MOULD RELEASE BEFORE ASSEMBLY.

0



PARTS CAN BE FOUND ON THE SULTANATE FRONTLINE SQUADRONS SPRUES

